
Economic Update

Minority Depository Institutions Advisory Committee

April 16, 2024



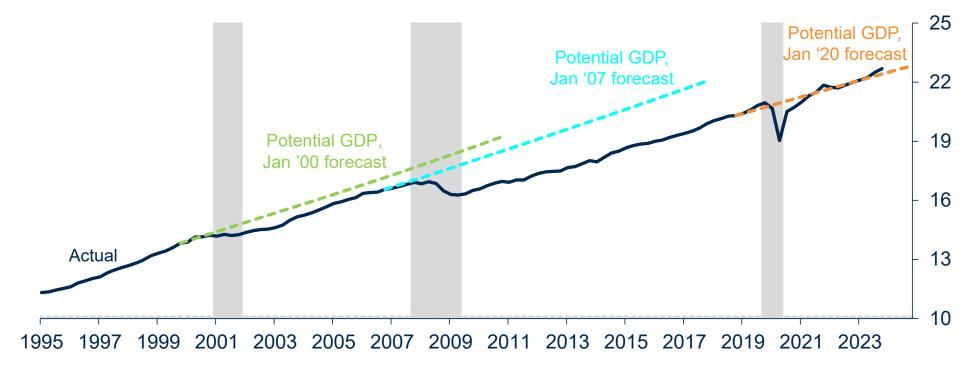
Takeaways

- > Stellar recent GDP growth expected to moderate toward 2%
- > Strong labor market shows some signs of cooling
- > Stubbornly persistent inflation reduces odds of 2024 Fed rate cuts



Real GDP recovered faster this business cycle

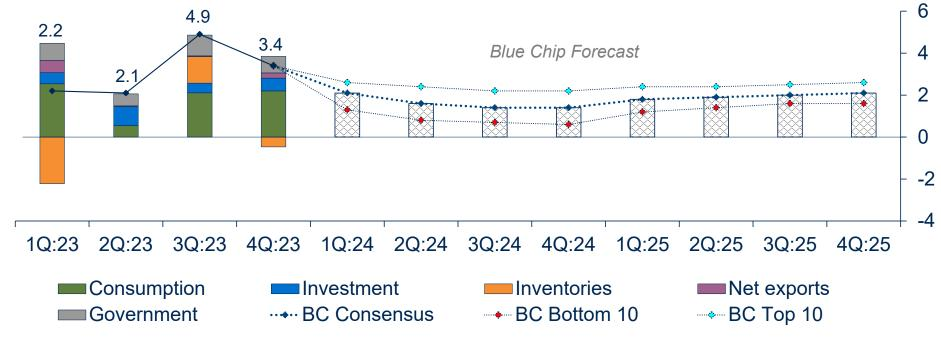
Real Gross Domestic Product (GDP), in trillions



Source: Bureau of Economic Analysis (data through Dec 2023); Congressional Budget Office.



Consensus forecast calls for return to 2% real GDP growth

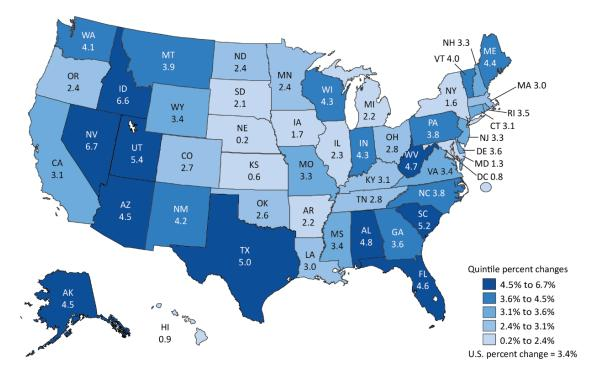


Contributions to real GDP by component, %

Source: Bureau of Economic Analysis (data through Dec 2023); Blue Chip (Apr 2024).

Real GDP grew in all 50 states and DC during the fourth quarter

Real GDP percent change at an annual rate



Fourth quarter real GDP growth ranged from 0.2 percent in Nebraska to 6.7 percent in Nevada.

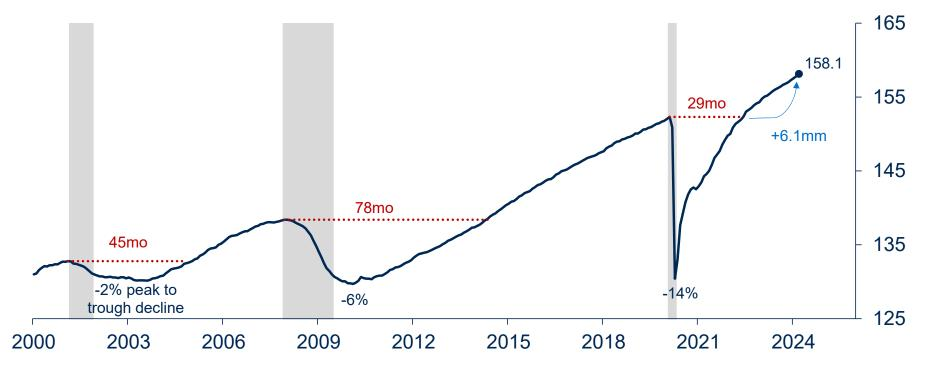
 For the year 2023, real GDP also increased in 49 states and the District of Columbia. Delaware's real GDP contracted by 1.2 percent in 2023, while North Dakota experienced the fastest growth at 5.9 percent.

Source: Bureau of Economic Analysis (data through 4Q 2023).



Strong labor market recovery continues

Total nonfarm employees, in millions

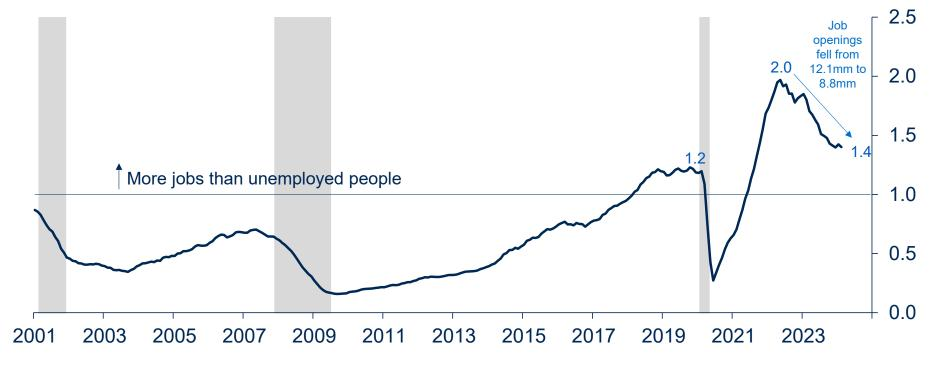


Source: Bureau of Labor Statistics (data through March 2024).

Supervision Risk and Analysis Economic and Policy Analysis

Labor market cooling evidenced by decline in job openings

Ratio of job openings to unemployed people, 3mo moving avg

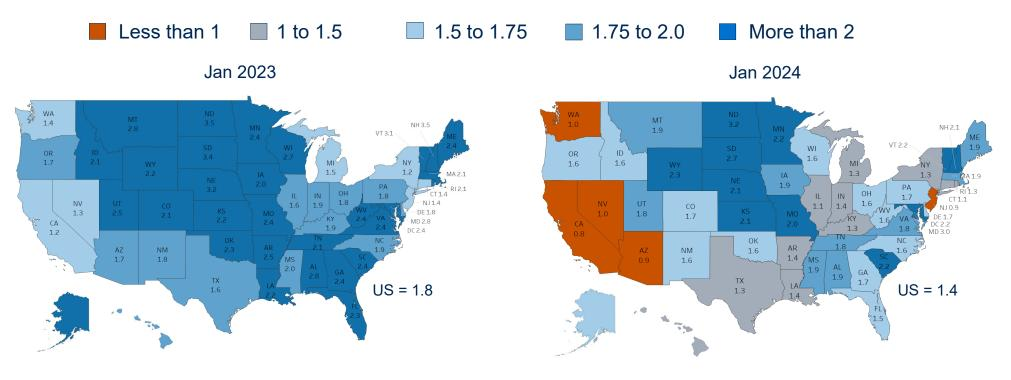


Source: Bureau of Labor Statistics (data through Feb 2024).

Supervision Risk and Analysis Economic and Policy Analysis

Five states now have more unemployed people than openings

Ratio of job openings to unemployed people

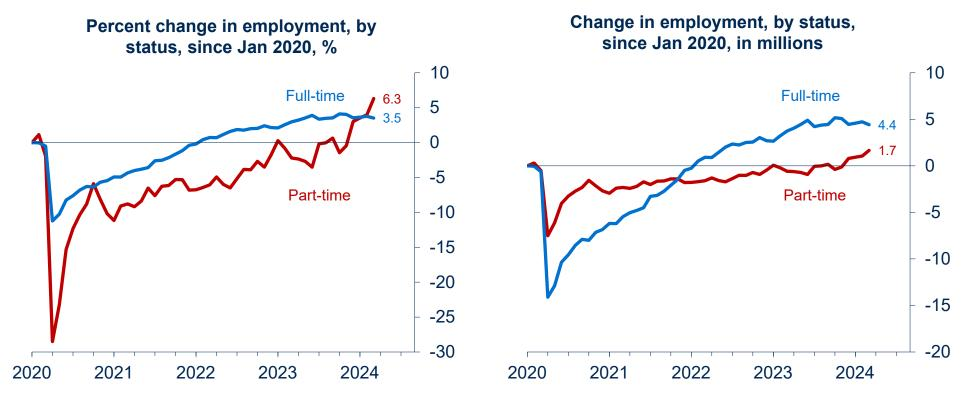


Source: Bureau of Labor Statistics (data through Jan 2024).

8 Ensuring a Safe and Sound Federal Banking System for All Americans

Supervision Risk and Analysis Economic and Policy Analysis

Rising part-time workers are often cited as sign of weakening



Source: Bureau of Labor Statistics (data through Mar 2024). The relative monthly share of employment status from the BLS Household Survey was applied to the total nonfarm job figures from the BLS Establishment Survey.



Share of involuntary part-time employment near all-time lows

Share of nonfarm employees working part-time for economic reasons, %



Source: Bureau of Labor Statistics (data through Mar 2024).

Supervision Risk and Analysis Economic and Policy Analysis

Labor costs influence the rate of inflation

Annual change in core PCE and unit labor cost, 4qtr moving avg, %



Unit Labor Cost = Avg labor cost to produce one unit of output

Source: Bureau of Labor Statistics (data through 4Q 2023); Bureau of Economic Analysis (4Q 2023).

Supervision Risk and Analysis Economic and Policy Analysis

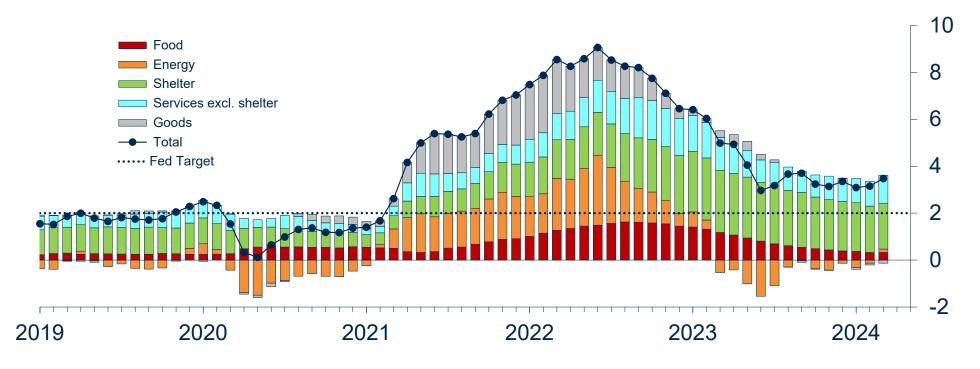


Rising unit labor costs, which is the average cost of labor to produce one unit of output, influences the inflation rate because labor is the largest business cost.

Despite recent cooling, labor unit costs of 4% remain inconsistent with the Fed's 2% inflation target.

Inflation remains stubbornly above Fed target

Contribution to annual headline CPI, %

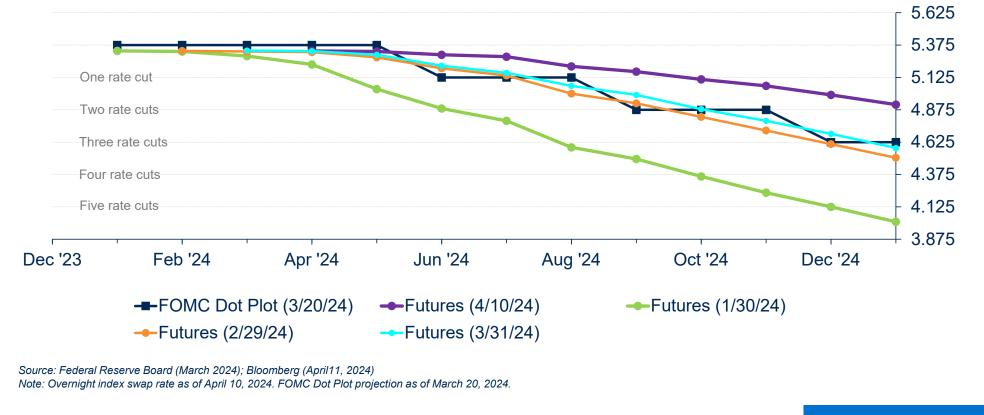


Source: Bureau of Labor Statistics (data through Mar 2024).

12 Ensuring a Safe and Sound Federal Banking System for All Americans

Supervision Risk and Analysis Economic and Policy Analysis

Futures market expects fewer Fed rate cuts this year Futures Implied Federal Funds Rate and FOMC Forecast, %



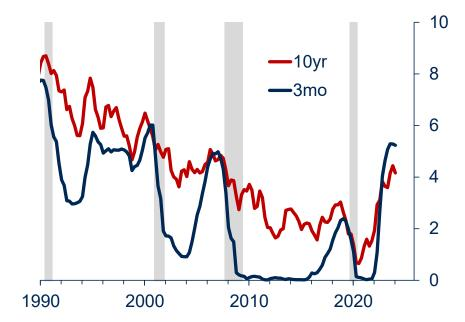
13 Ensuring a Safe and Sound Federal Banking System for All Americans

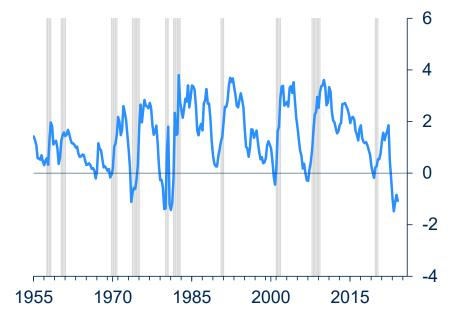
Supervision Risk and Analysis Economic and Policy Analysis

Yield curve inversion reaches sixth straight quarter

US Treasury interest rates, qtrly avg, %







Source: Federal Reserve Board (data through 1Q 2024); Bureau of Economic Analysis (1Q 2024).

Supervision Risk and Analysis **Economic and Policy Analysis**

Office of the Comptroller of the Currency \bigcirc

Conclusion

- > Strong GDP growth expected to return to more modest 2%
- > Despite some cooling, labor market remains tight
- > Persistent inflation raises prospect of higher interest rates for longer

